



Shoulder and Elbow GP BEST Event - 17th May 2023

Hassaan Sheikh and Margo Dirckx Consultant Trauma and Orthopaedic Surgeons Barnsley Hospital NHS Foundation Trust

About Us

- Both co-appointed and commenced post in October 2022
- Practice:
 - Elective shoulder and elbow
 - General trauma
- Our team:
 - 12 orthopaedic consultants
 - Specialty doctors and trainees
 - Physiotherapists and occupational therapists



Referral Process

- "Upper Limb Team"
- Historically one single specialty
- No change to referral process





Today's plan

- Intro
- Quiz
- Breakout sessions:
 - 30 min Cuff and Instability
 - 10 min Break and switch rooms
 - 30 min Stiff shoulder and elbow
- Quiz
- Final remarks, questions and close
- Feedback



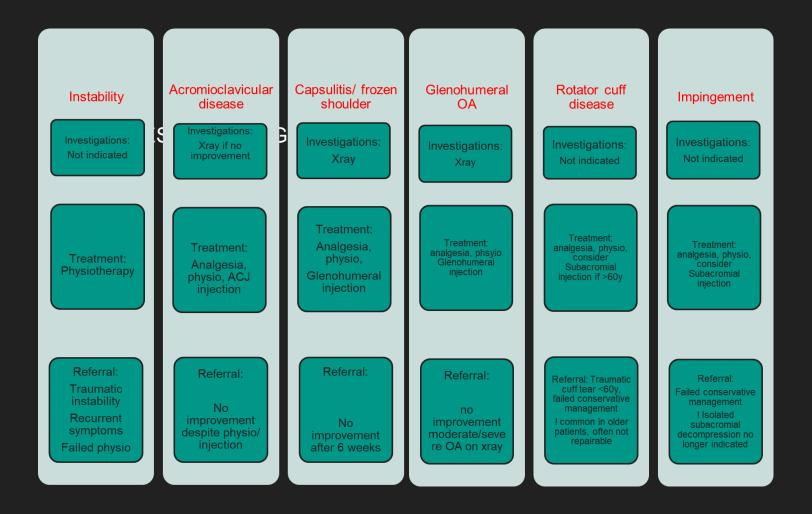




Breakout Sessions

Session 1 (HS) – Cuff and Instability Session 2 (MD) – Stiff shoulder and elbow

WELCOME BACK



Cuff Tears

- Conservative treatment:
 - Physio
 - Injections
 - Self care, online resources
- Cuff repair:
 - Arthroscopic
 - o Open
- Superior capsular reconstruction
- Tendon transfers



PROUD

to care

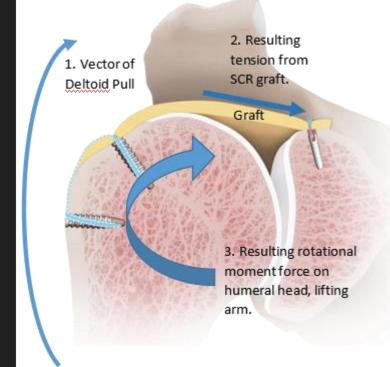
Cuff Tears - Superior Capsular Reconstruction



Cuff Tears - Superior Capsular Reconstruction

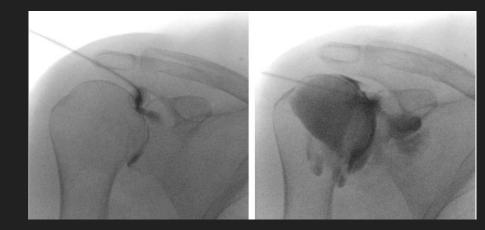
- Keeps humeral head depressed
- Allows normal mechanics of remaining cuff

- Has prerequisites
 - No OA
 - Functioning anteroposterior cuff
 - Balanced cuff (no migration of head)
 - Motivated patient
 - Age?



Adhesive Capsulitis

- Loss of ER lacksquare
- All need XR
- Treatment: lacksquare
 - GHJ Injection (very early, limited role)
 - **Hydrodistension**
 - Capsular release
 - **Physiotherapy**



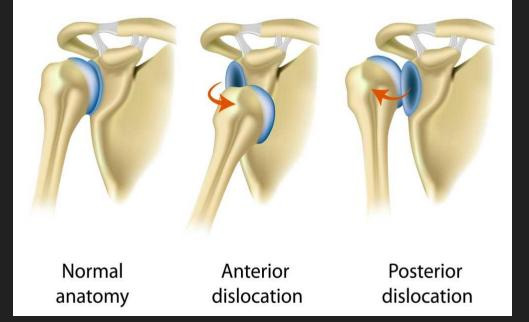


Shoulder Instability

- First episode:
 - Assess NV status/cuff
 - Physiotherapy

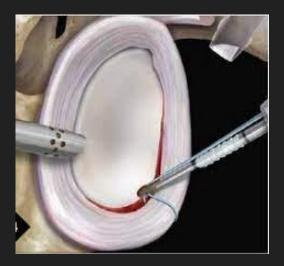
• Recurrent:

- Same as above
- Assess re-dislocation risk
- Uni vs multidirectional
- Type of instability
- Offer surgery if non operative failed



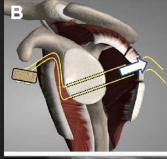


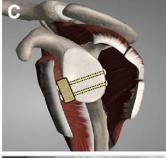
Shoulder Instability









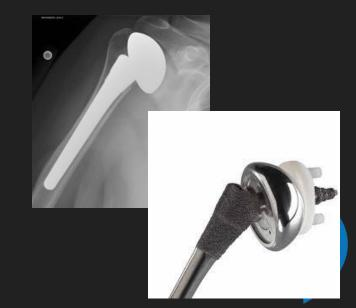




Degenerate Shoulder

- Concept of "MOT arthroscopy"
- Increasing indications for reverse total shoulder arthroplasty
- Increasing use of anatomic total shoulder arthroplasty





Complex Arthroplasty - Glenoid Bone Loss










Complex Arthroplasty - Glenoid Bone Loss







Future Directions







Developments at Barnsley Hospital

Barnsley Hospital

- New children's ED completed
- ED majors refurbished
- £7.3 million new ICU unit under development
- Trauma theatre refurbished
- New direction from Board of Directors, Joint CEO with Rotherham



Orthopaedics At Barnsley

- Upper limb unit now has 4 surgeons (previously 2)
 - New appointments as opposed to succession affects our waiting lists positively
- Offer entire gamut of shoulder and elbow surgery in Barnsley
- Increasing day surgery capacity new laminar flow theatre
- Bid for elective operating capacity at Mexborough Montagu Hospital
- Upper limb services to expand:
 - Specialist physiotherapist
 - Timely injections (USS guided) in clinic
 - Wider links to regional/national upper limb units
- Hand surgery services continue as before
- Research portfolios: CRAFFT, SCIENCE, PETS trial, HASTE





FEEDBACK



Thank you!

Questions...?